

Jerome Kaszubowski Clerk of Circuit Court & Comptroller Highlands County, Florida

CLERK OF CIRCUIT COURT CLERK OF COUNTY COURT COUNTY AUDITOR COUNTY RECORDER CLERK TO THE BOARD OF COUNTY COMMISSIONERS

590 S COMMERCE AVE SEBRING FL 33870-3867 PHONE (863) 402-6565 FAX (863) 402-6768

MEMORANDUM

Date: 16-Oct-20

- To: Commissioners
- From: Heather Woods, MS, CIA, CRMA, CISA Director of Compliance and Internal Audit

Re: CARES Program – Clerk of Courts Update

The Highlands County Clerk of Courts Compliance and Internal Audit Department is focused on ensuring each CARES Grant Program approved case is reviewed efficiently, concerns are communicated to the BOCC, cases are accurate and complete and are then recommended for payment. A component of this process is ongoing monitoring of several key performance indicators (KPIs). These KPIs ensure effective and efficient tracking and management of the Clerk of Courts CARES Grant Program review and payment process. We are providing these KPIs and the attached charts to give up-to-date information regarding the Clerk of Courts ongoing role in the CARES Grant Program.

	Total Applications in the BOCC Review Process	Total BOCC Approved Cases	Total Cases Reviewed by Audit	Cases Pending Audit Review
Individual	2,045	1,199	1,199	0
Business	694	548	548	0
Community	11	11	11	0

Clerk of Courts CARES Grant Program KPIs – End of Day10-14-2020

	Checks Issued	Checks Pending for 10/16/2020	% of Total BOCC Approved Cases Paid/Approved for Payment	% of Reviewed Cases w/Concerns Sent to BOCC	% of Outstanding Reviewed Cases w/Concerns Sent to BOCC
Individual	928	181	92.5%	11.2%	5.0%
Business	488	8	90.5%	20.6%	9.9%
Community	11	0	100.0%	0.0%	0.0%



KPI Notes:

Total Applications in the BOCC Review Process: This includes applications that are in first review, second review, final review or approved by the BOCC staff.

Total BOCC Approved Cases: These are cases which have been approved by the BOCC and are the population of cases the Clerk's Internal Audit Department is reviewing and recommending for payment, or already paid.

% of Reviewed Cases w/Concerns Sent to BOCC: These are all cases that had a concern identified and were sent back to the BOCC point of contact for research and/or correction.

% of Outstanding Reviewed Cases w/Concerns Sent to BOCC: These are cases that had a concern identified and were sent back to the BOCC point of contact for research and/or correction and are still pending feedback from the BOCC staff.

A few additional items of note:

• The prior weeks check totals and the current week's pending check totals are noted below.

0	Business:	prior:	\$1,477,500	current: \$ 16,000	total: \$1,493,500
0	Individual:	prior:	\$ 1,392,000	current: \$271,500	total: \$1,663,500
0	Community:	prior:	\$ 163,350	current: \$ 0	total: <u>\$ 163,350</u>
				Grand total p	aid: \$3,320,350

- As of end-of-business on October 14, 2020, the Clerk of Courts Internal Audit Department has reviewed all BOCC approved business applications and individual applications.
- The Clerk of Courts has added four additional reviewers to the Clerk's Internal Audit Department to assist in the efficient and effective review of approved cases.

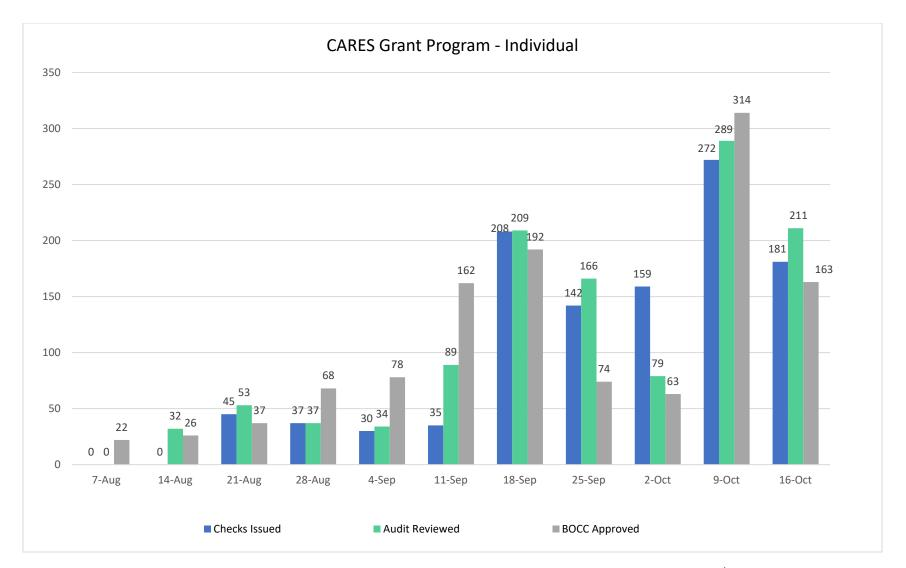
If there are any questions or concerns please feel free to contact our office.

Thank you.

w/attachments

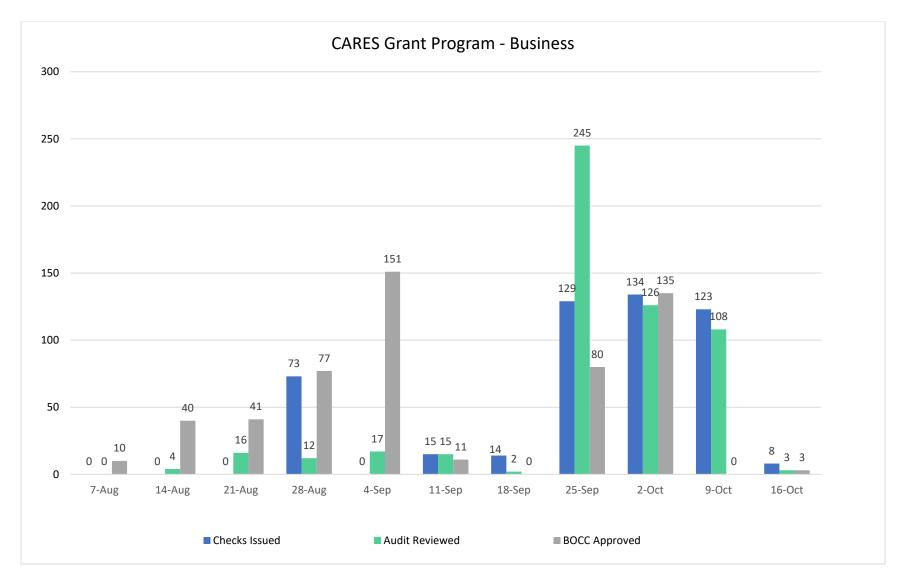
cc: Randy Vosburg, County Administrator Laurie Hurner, Assistant County Administrator Jerome Kaszubowski, Highlands County Clerk of Courts Sydney Armstrong, Legislative Affairs/Grants Coordinator





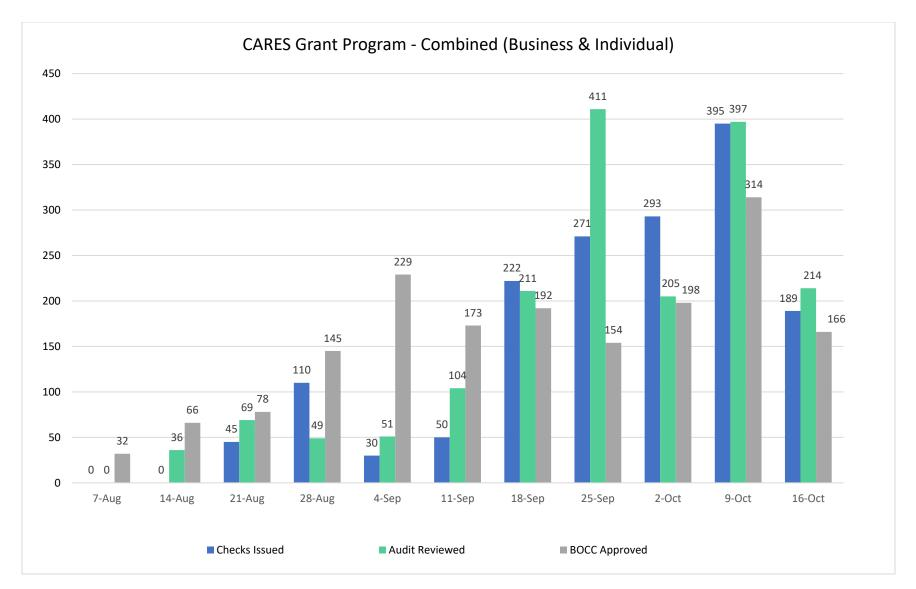
Data shown is for individual grants since the inception of the BOCC CARES Grant Program. The week of September 18th has higher volume due to a shift in the check issuing process. This week contained an additional three business days. The week of October 9th has higher volume due to increased efficiency of newly added staff.

NOS COUNT



Data shown is for business grants since the inception of the BOCC CARES Grant Program. The activity for the weeks of September 11th & 18th were effected by concerns related to taxpayer identification numbers which impacted the review process.





Data shown is for individual and business grants since the inception of the BOCC CARES Grant Program. This chart does not include Community Programs grants.

THOS COUNT